



Proportional electronic expansion valve

CAREL electronic expansion valves **E²V** with proportional modulation and excellent technical and functional characteristics, allow an efficient control of refrigeration and air-conditioning units, and consistent energy saving performances.

The flow of refrigerant is modulated by a nozzle coupled to a torpedo-shaped aperture, measuring more than 15 mm long, over a wide operating range.

The internal mechanism is fitted on a calibrated spring with ball bearings and guarantees a stable and reliable regulation reducing the risks of failures.

E²**V** is completely manufactured using laser-welding techniques on high-quality materials (AISI 316L), as well as technopolymers.

CAREL has paid special attention to the smallest details in designing **E²V** to ensure very high reliability for operations up to 35 bars of differential pressure and of up to 42 bars of absolute pressure.

Other features include exclusive axial motion of the nozzle aperture and seal gasket in the closing position. By installing just one expansion valve, the use of non-return valves can be avoided, making the refrigerant circuit much simpler.

E²V

The new state-of-the-art of the expansion

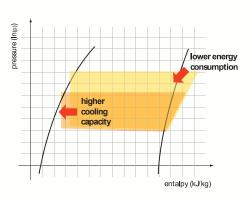
Energy savings

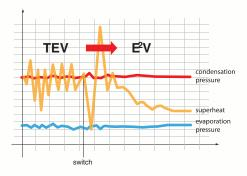
The wide range of operation at various differential pressures and the precision in terms of control allows significant energy savings.

The use of **E²V** technology ensures savings that translates into a very fast return on investment.

In addition, it has been proven that in commercial refrigeration units and in telecom control room conditioning the reduction in consumption that can be achieved using the **E²V** together with floating condensing pressure control goes from 15% to 20% annually, with peaks of up to 30%.

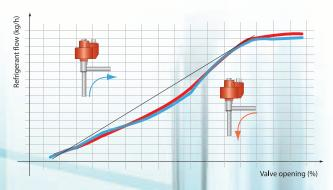
Similar results can be achieved in all refrigeration and air-conditioning applications operating year round.





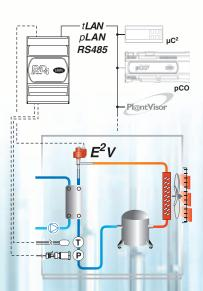
Precision control

E²V stands out for its quality of control and for its capacity to quickly reach and maintain the operating stability of the unit. The latter aspect makes it ideal for precision air-conditioning, telecommunications (shelters) and industrial refrigeration applications. In addition to the energy savings, **E²V** also ensures an increase in performance and stability of the unit.



Wide range of operation

The equipercentage variation of the refrigerant flow-rate to the degree of opening of **E**²**V** in both directions ensures high precision control in all applications, even at low flow-rates.



Bi-directional flow

E²V valves maintain their flow characteristics, and consequently their precision, in both directions of operation, allowing it to replace the operation of two traditional expansion valves in reverse-cycle heat pumps.

In both directions the cooling capacity is identical and the same is true for the linearity of the flow.

technology in all kind of refrigerating applications

Control systems

CAREL offers a range of solutions for the management of E^2V electronic expansion valves. The operation of E^2V is based on the control of the refrigerant superheat, along with some additional functions (MOP, LOP): to calculate these values, a pressure probe and a temperature probe need to be installed at the evaporator outlet.

The refrigerant expansion is managed by the CAREL control algorithm, which calculates the ideal position of the moving element in real time, and then uses the driver with built-in stepper motor to move it to the calculated position.

The probe readings, control algorithm and positioning driver can all be managed using integrated devices or separate modules. In the first case, the devices are integrated into the main controller (for example, a Mastercase with built-in EEV driver). In the second case, separate **EVD400** modules can be managed by a programmable controller (pCO), a parametric controller (μ C²), or by a simple digital input taken from any parametric controller made by CAREL or other manufacturers. When programmable controllers are used, the EasyTools system allows the control algorithm to be customised so as to adapt operation to the specific needs of the installation (pump down, dehumidification upon request). For parametric controllers, on the other hand, the functions provided represent a complete solution for the needs of standard systems.

Supervision: Preventive maintenance and efficient alarm management can be implemented by monitoring the refrigerant superheat value and consequently the degree of opening of **E²V** and the values of other parameters, from the supervisory system (local or remote).

.....

PlantVisor



Technical specifications

E²V

| - • | |
|----------------------------------|----------------------------|
| Compatibility | R22, R134a, R404A, R407C, |
| | R410A, R744, R507A |
| Max. operating Pressure (MOP) | Up to 42 bars |
| Max. operating Pressure P (MOPD) | 35 bars |
| P.E.D. | N/A: Gr. 1, art. 3, par. 3 |
| Refrigerant temperature | -40T65 °C |
| Room temperature | -30T50 °C |

Stator E^2V - Two pole low voltage stator (2 phases - 24 polar shoes)

| Phase current | 450 mA |
|----------------------------------|-------------------------|
| Drive frequency | 50 Hz ±10 |
| Phase resistance (25 °C / 77 °F) | 36 Ω ±10% |
| Index of protection | IP65 with connector |
| | E2VCON* |
| | IP67 with cable E2VCAB* |
| Step angle | 15° |
| Linear advance/step | 0.03 mm |
| Connections | 4 wires (AWG 18/22) |
| Control steps | 480 |
| | |

E^2V - cooling capacity (1)

| Air-Condit | ioning - | Condens | ation= 3 | 8°C Eva | aporation | = 4,4 °C |
|------------|------------|---------|----------|---------|-----------|----------|
| | R22 | R134a | R404A | R410A | R407C | R507A |
| E2V09 | 2,6 | 2,0 | 1,8 | 3,1 | 2,6 | 1,8 |
| E2V11 | 4,5 | 3,5 | 3,3 | 5,4 | 4,7 | 3,2 |
| E2V14 | 6,9 | 5,3 | 5,0 | 8,3 | 7,1 | 4,9 |
| E2V18 | 9,9 | 7,6 | 7,1 | 11,8 | 10,1 | 6,9 |
| E2V24 | 19,6 | 15,1 | 14,1 | 23,6 | 20,2 | 13,8 |
| E2V35 | 39,5 | 30,3 | 28,4 | 47,5 | 40,6 | 27,7 |

Subcooling 1°C

NT Refrigeration - Condensation= 40 °C Evaporation= -15 °C

| E2V09 | 2,9 | 2,2 | 2,1 | 3,6 | 3,0 | 2,0 |
|-------|------|------|------|------|------|------|
| E2V11 | 5,2 | 3,9 | 3,7 | 6,4 | 5,3 | 3,6 |
| E2V14 | 8,0 | 6,0 | 5,7 | 9,8 | 8,0 | 5,5 |
| E2V18 | 11,4 | 8,5 | 8,0 | 13,9 | 11,5 | 7,8 |
| E2V24 | 22,6 | 16,9 | 16,0 | 27,6 | 22,9 | 15,6 |
| E2V35 | 45,5 | 34,0 | 32,2 | 55,6 | 46,2 | 31,5 |

Subcooling 5°C

LT Refrigeration - Condensation= 40 °C Evaporation= -40 °C

| E2V09 | 3,0 | 2,1 | 2,0 | 3,6 | 2,9 | 1,9 |
|-------|------|------|------|------|------|------|
| E2V11 | 5,3 | 3,8 | 3,5 | 6,4 | 5,2 | 3,4 |
| E2V14 | 8,1 | 5,8 | 5,4 | 9,9 | 8,0 | 5,2 |
| E2V18 | 11,5 | 8,2 | 7,6 | 14,0 | 11,3 | 7,4 |
| E2V24 | 23,0 | 16,3 | 15,2 | 27,9 | 22,6 | 14,8 |
| E2V35 | 46,3 | 32,9 | 30,5 | 56,2 | 45,5 | 29,8 |

Subcooling 5°C

(1) Condensing Unit pressure drop 0.5 bar, Evaporating unit pressure drop 0.5 bar.

Codes

The part numbers currently available for the **E²V** are listed below. For requirements not featured or for any further information, please contact CAREL (e-mail: eev-technology@carel.com).

Valve codes

| E2V**BS000 | Without connections, 10 mm stainless steel pipe |
|------------|---|
| E2V**BSF00 | Copper connections 12 mm - 12 mm ODF |
| E2V**BSM00 | Copper connections 16 mm - 16 mm ODF |
| E2V**BRB00 | Threaded brass fittings, 3/8"-1/2" SAE |

The valve packages do not include the connector.

Option/spare part codes

| E2VCON0000 | Pack of 5 IP65 cable connectors |
|------------|--|
| E2VCAB0600 | Co-moulded cable-connector, 3.0 m IP67 |
| E2VCAB0300 | Co-moulded cable-connector, 6.0 m IP67 |
| F2VSTA0200 | Spare stator for F2V*R* |

Dimensions 74

